

Loudspeakers

Sub 6

Ultra-compact sub-bass loudspeaker





FEATURES

- Ultra-compact size
- Punchy sub-bass extension
- Flexible wall & ceiling mounting options

Sub 6 is an ultra-compact, passive 6" subwoofer designed for applications that call for increased impact and low frequency performance from the smaller Cuboid and Up ceiling loudspeakers.

It features a custom designed, 6" driver with a 2.5" voice coil, combined with a generously sized low frequency port to improve musicality. Delivering 250W (AES) of power with a peak SPL of 118dB, achieving 37Hz at -10dB, this is a truly punchy miniature subwoofer.

The integral M8 inserts, recessed cable channels, and alternate rubber feet positions ensure that Sub 6 fits easily, securely and elegantly into any

- Recessed channels for discreet cable management
- Alternate rubber feet positions for install flexibility

application. Sub 6 is small enough to fit through a standard ceiling tile and be secured with the available Sub Bracket for wall or ceiling mounting.

An impact-resistant perforated steel grille protects the driver, and the Sub 6 enclosure is constructed from MDF and finished in black or white textured paint.

SmartAmp will provide amplification, EQ settings as well as limiters to protect the driver when playing at louder sound levels.

Sub 6 can be driven by a pair of bridged channels on any powered Zone, whilst the onboard WebApp, ensures system set up and end user control is straight forward.

APPLICATIONS



Cafes



Restaurants



Wedding Venues

00

Hotels



Facilities





Fitness Studios



Houses of Worship

Museums

Residential



Loudspeakers

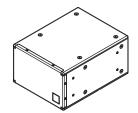
Sub 6


Ultra-compact sub-bass loudspeaker

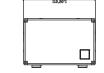




0



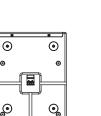




٢

15,751

໑







optimal-audio.co.uk

© 2024. Optimal Audio Group Ltd.

Black or White

Textured

Paint Finish

SPECIFICATIONS

TYPE	Sub-bass loudspeaker
FREQUENCY RESPONSE (with preset)	41Hz - 200Hz ± 3dB
	-10dB @ 37Hz
DRIVERS	LF: 6" (152mm)
RATED POWER	250W (AES) 1000W (peak)
NOMINAL IMPEDANCE	: 80
SENSITIVITY (1W/1m)	88dB (Half Space)
MAXIMUM SPL	112dB (cont) 118dB (peak) (Half Space)
RECOMMENDED AMP	SmartAmp 30
ENCLOSURE	MDF
FINISH	Black or white textured paint
PROTECTIVE GRILLE	Perforated steel
CONNECTORS	Euroblock
FITTINGS	16 x M8, inset bolts
DIMENSIONS	: (W) 200mm x (H) 310mm x (D) 400mm
	not including feet (12mm)
	: (W) 7.9" x (H) 12.2" x (D) 15.7"
	not including feet (0.4")
WEIGHT	11.5Kg (25.3lbs)
ACCESSORIES (available separately)	Sub Bracket (Pair)
	M8 Eye Bolt